UC Davis

Presentations

Title

Hydrogen Supply: Pathways and Strategies

Permalink

https://escholarship.org/uc/item/39b7x7cw

Author

Ogden, Joan M

Publication Date

2005

Peer reviewed

Hydrogen Supply: Pathways and Strategies

Prof. Joan Ogden
Institute of Transportation Studies
University of California, Davis

Presented to
The Hydrogen and Fuel Cell Caucus
Washington, DC
January 11, 2005

H₂ is one of the only long-term fuels that allows radical reductions in greenhouse gases, air pollutants and oil use.

H₂ and fuel cells could enable innovative energy products and services.

H₂ SUPPLY PATHWAYS

Like electricity, hydrogen is an **energy carrier** produced from **primary energy resources**

Wind

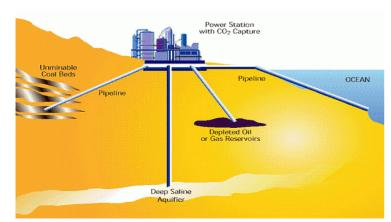


Solar



Biomass





Coal w/CO2 Sequestration



Natural Gas



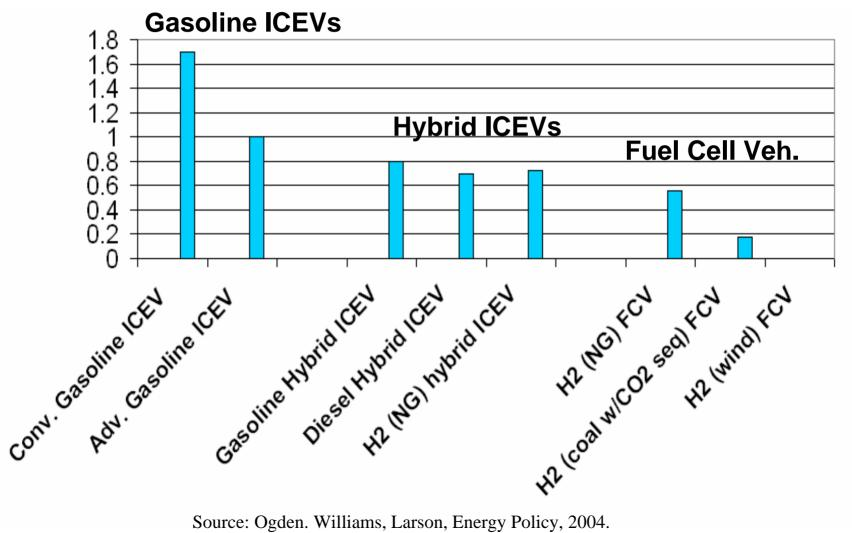
Nuclear

LONG-TERM VISIONS OF H₂ SUPPLY AND CHALLENGES

- **H**₂ **from renewables** (wind or solar electrolysis, biomass gasification), issue is cost rather than technical feasibility or resources.
- Nuclear H₂ issues are cost (electrolytic H₂), technical feasibility (water splitting systems powered by nuclear heat). Same waste and proliferation issues as nuclear power.
- Fossil H₂ with CO₂ capture and sequestration near zero emissions, relatively low cost, assuming nearby CO₂ disposal sites, and large scale hydrogen production. Much unknown about potential environmental impacts and feasibility of CO₂ sequestration.

FULL FUEL CYCLE GREENHOUSE GAS EMISSIONS

(Normalized to Adv. Lightweight 46 mpg Gasoline ICEV)



Source: Ogden. Williams, Larson, Energy Policy, 2004.

DEBATE ABOUT H₂ SUPPLY: I (greenhouse gas emissions)

 Myth: Using natural gas to make hydrogen for vehicles would increase emissions of CO2 compared to gasoline vehicles.

Studies by ITS-Davis, Argonne and NAS show 10-40% well to wheels <u>reduction</u> of CO₂

DEBATE ABOUT H₂ SUPPLY: II (carbon "efficiency")

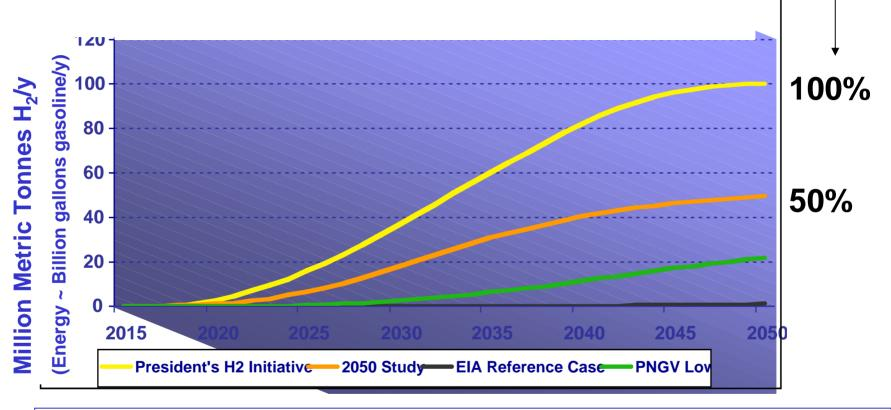
 Myth: It is "carbon-inefficient" to use NG or renewables to make hydrogen for vehicles, when those resources could be used to displace coal fired electricity.

Only valid if resources strictly constrained (not true) AND if CO₂ reduction is the only goal (not true).

Use of primary resources for electricity and fuels will be determined by economics, enduse needs, resource availability, other factors

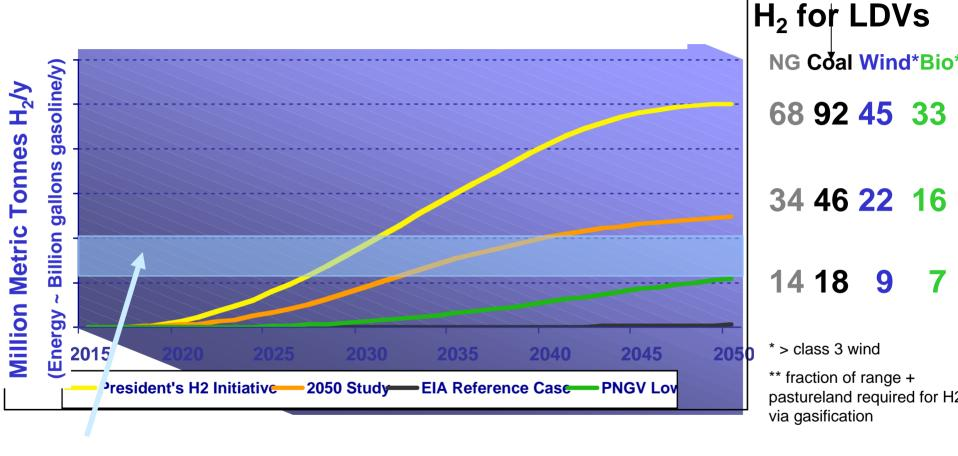






Uncertainties (technology, policy, market pull) => difficult to project future H₂ demands

PRIMARY ENERGY TO MEET H₂ DEMAND



Percent of

current US

use to make

100 million H₂ vehicles w/ 2-3 X today's gasoline vehicle fuel economy

DEBATE ABOUT H₂ SUPPLY: III (Primary Supply)

 Myth: Making H2 for vehicles would vastly increase natural gas use.

During the transition period when NG would be used (next 20-30 years), H_2 use will be relatively small, so the increased NG demand to make H_2 would be <10%

WHERE WILL H₂ COME FROM?

- Near term: Natural gas "transitional" source for H₂ in US
 - 10-40% GHG emissions reduction v.
 Advanced gasoline vehicles
 - Small impact on natural gas use, at H₂ use
 <2025
- Long term: Ample resources for nearzero GHG emission H₂ production in US, globally
- Many solutions for H₂ supply: depends on level of demand, resource availability, geography.

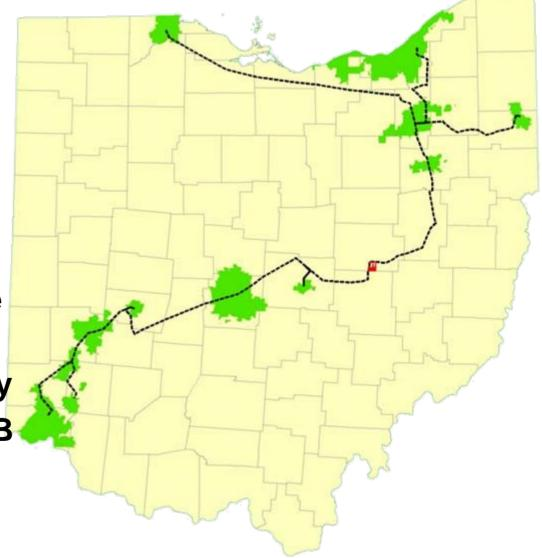
HOW MUCH WILL IT COST?

- Several hundred to several thousand \$ per vehicle for mature H₂ refueling infrastructure. (Near term costs higher. Costs decrease w/learning, scale)
- Shell estimates 11,000 H₂ stations needed nationwide for "coverage", initial cost \$12 B
- Full implementation of H₂ infrastructure \$100sB
- But costs to maintain, expand conventional transport fuels infrastructure also large.
- Delivered H₂ cost range ~\$2.5-4/kg for mature H₂ economy. With efficient (2-3 X) H2 FCV, fuel cost per mile < current cost for gasoline cars. (near term H₂ costs higher)
- (energy in 1 gallon gasoline ~ energy in 1 kg H2)

OPTIMIZED PIPELINE NETWORK

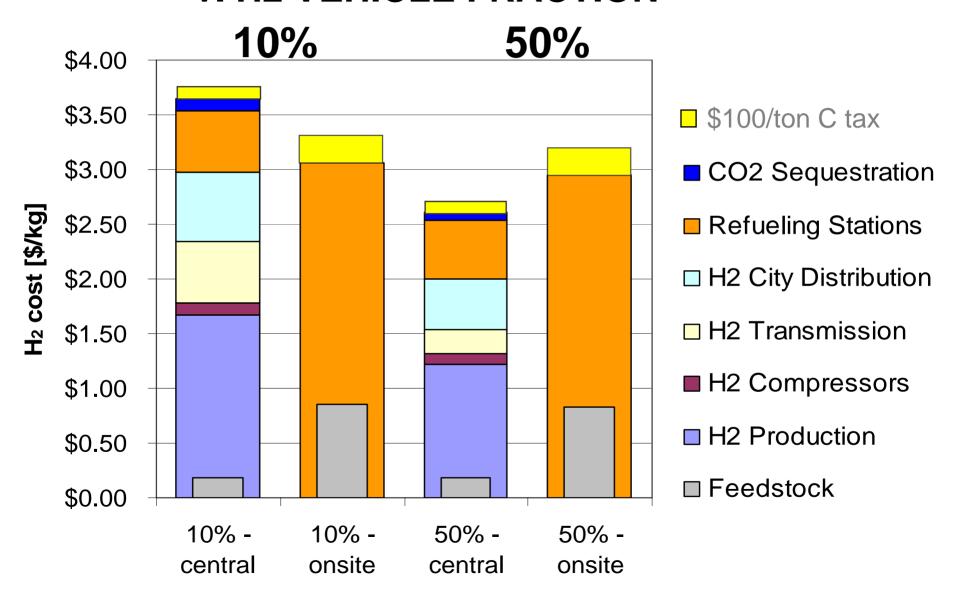
IF 10% OF VEHICLES = H2 FCVS

- 1 coal plant 253 tons
 H₂/day
- 12 cities
 - 1345 km of local distribution pipelines
 - 187 refueling stations,
- 936 km intercity pipeline
- CO₂ sequestration system 4500 ton CO₂/day
- Total capital cost = \$1.3B or \$3400/vehicle



Source: Ogden, Yang, Johnson, Ni, Johnson, Lin, Report to NETL, 2004.

DELIVERED H₂ COST v. H2 VEHICLE FRACTION



DEBATE ABOUT H₂ SUPPLY: IV (Cost)

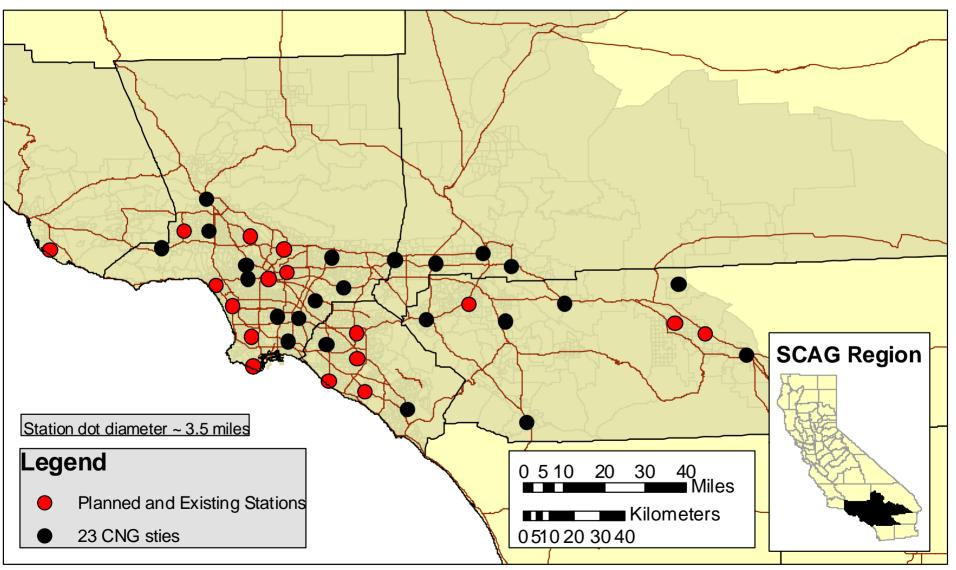
Myth: Hydrogen infrastructure will be extraordinarily expensive.

Initial cost barrier. Mature costs may be comparable to maintaining and expanding conventional fuel infrastructure

 Myth. I lydrogen fuel will be extraordinarily expensive at the pump.

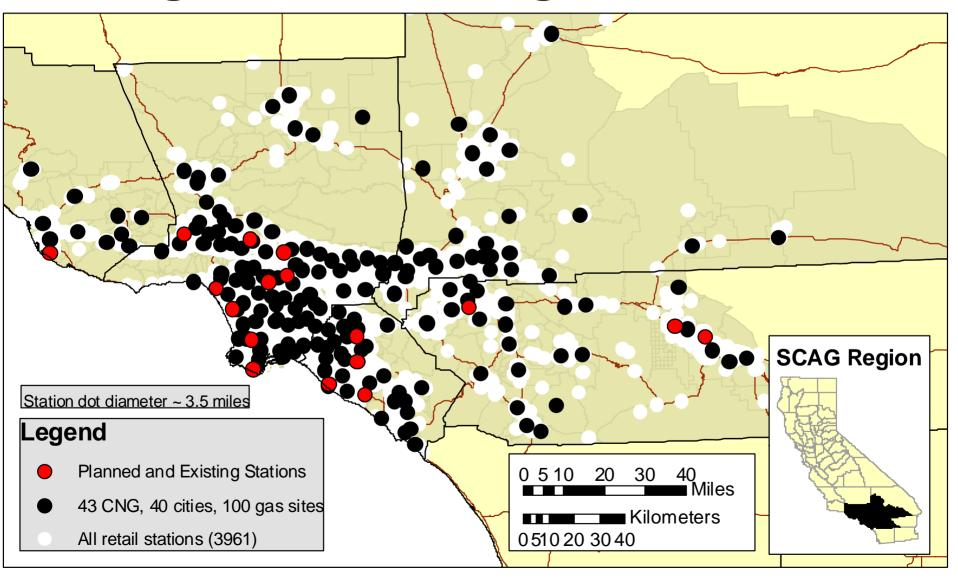
For H2 FCV, fuel cost per mile < today's gasoline vehicles

Case study for CA H2 Highway Network: 17 planned H2 stations + 23 fleet sites



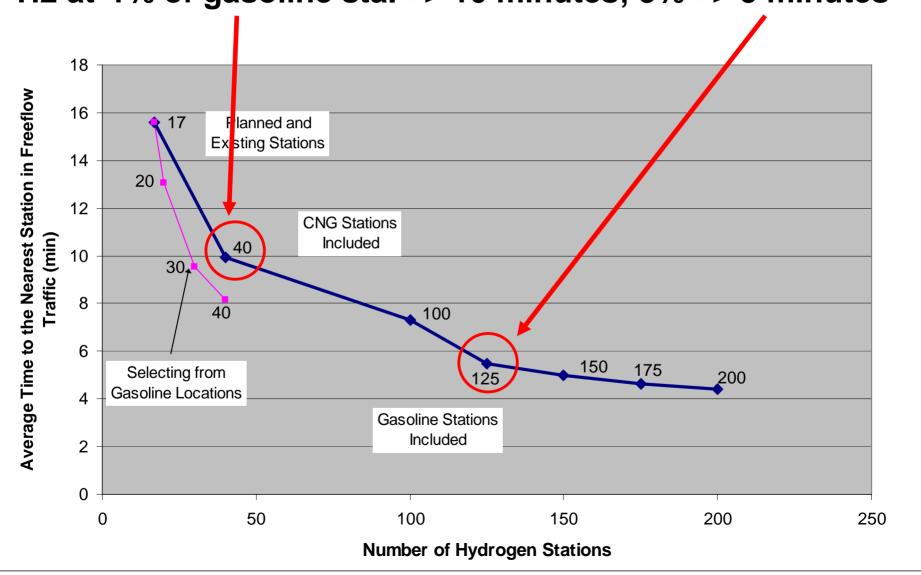
Source: M. Nicholas, ITS-Davis, for CA H2 Highway Blueprint Plan 2004.

17 planned H2 stations + 43 fleet sites + 40 largest cities +100 gasoline locations



Ave. Travel Time to Nearest Station

H2 at 1% of gasoline sta. => 10 minutes; 3% => 5 minutes



HOW SOON COULD H₂ MAKE A MAJOR DIFFERENCE?

- Time to change energy system ~ decades.
- H₂ end-use technologies need more development before entering mass markets, and time to penetrate markets.
- It will be several decades before hydrogen could reduce emissions and oil use on a global scale. (local impacts sooner)
- Beyond 2025, <u>potential</u> for large impact of H₂ technologies on reducing emissions.
- Potential to transform energy production and use

ACTIONS TO ENABLE A H₂ ECONOMY

• RD&D:

- Fuel cells
- H₂ storage for vehicles
- Small scale H₂ production systems
- Advanced vehicle systems (ICEs, hybrids. FCVs)
- Low-cost "zero-C" energy supply (elec, H₂, fuels)

Demonstrate/enable H₂ infrastructure

- Demonstrate technology
- Codes and standards
- Infrastructure transition cost barrier
- Strategies for H2 infrastructure
- Policies reflecting external costs of energy (near term->long term)