## **UC Irvine**

Western Journal of Emergency Medicine: Integrating Emergency Care with Population Health

## Title

Multimodal Acute Pain Management for Fourth Year Medical Students

#### Permalink

https://escholarship.org/uc/item/50s087hs

#### Journal

Western Journal of Emergency Medicine: Integrating Emergency Care with Population Health, 25(3.1)

#### ISSN

1936-900X

### Authors

Balbin, Jerome Hall, Amanda Kikel, Michelle

### **Publication Date**

2024-03-24

### DOI

10.5811/westjem.20427

### **Supplemental Material**

https://escholarship.org/uc/item/50s087hs#supplemental

## **Copyright Information**

This work is made available under the terms of a Creative Commons Attribution License, available at <a href="https://creativecommons.org/licenses/by/4.0/">https://creativecommons.org/licenses/by/4.0/</a>

Table 2. Resident reports of and adherence to recommendations
from medical school.

Guidance or Adherence to Guidance	EM PGY-1s	EM PGY-2s	
	n (X)	n (%)	
Received Guidance from School on Number of Programs			
to Apply To			
Yes	158 (77.B)	122 (76.3)	
Na	45 (22.2)	38 (23.8)	
Received Guidance from School on Number of Interviews			
to Complete			
Yes	143 (70.4)	120 (75.0)	
Na	60 (29.6)	40 (25.0)	
Adhered to Guidance on Number of Programs to Apply To			
Yes	115 (58.1)	90 (57.7)	
Na	83 (41.9)	66 (42.3)	
Adhered to Guidance on Number of Interviews to			
Complete			
Yes	101 (51.5)	96 (61.5)	
Na	95 (48.5)	60 (38.5)	

Notes: EM = Emergency Medicine; PGY = Post-graduate Year

# **41** Broselow Tape vs Provider Weight Estimation in Pediatric ED Patients

## Jaryd Zummer, Sameer Desai, Rachel Shercliffe, Madison Reed

**Background:** The Broselow pediatric emergency Tape (BT) is a color-coded system that uses height to predict a child's weight and determine appropriate equipment size and medication dosages for emergency treatment. More recently, the accuracy of BT weight estimation has been put into question, especially in overweight or obese patients, and in ethnically diverse populations outside of the U.S.

**Objectives:** Our study aims to determine how BT compares with healthcare providers' estimate of weight based on visual examination alone. We evaluated both provider and patient factors relating to weight assessment. We hypothesized that BT would perform better than providers at predicting weight in pediatric populations.

**Methods:** This was a prospective cohort study of 200 patients between the ages of 3 weeks and 10 years old seen at a tertiary care pediatric ED between October 2022 and March 2023. A convenience sample of 200 providers recorded their patient weight estimates while initially blinded to the chart. BT height and color measurements were recorded by the primary investigators as well as measured patient weight and demographic information.

**Results:** When compared with BT, providers were more accurate at predicting patient weight (mean diff 0.06kg, p=0.803 vs mean diff 1.43kg, p<0.001). Both BT and providers were less accurate for patients older than 2 years of age, and those with increasing Body Mass Index (BMI). No significant differences were seen with changing provider factors such as type or specialty, years of experience, and parenthood status.

**Conclusions:** BT was not as accurate at predicting patient weight as providers' visual estimates. This adds to a body of evidence challenging BT use in subsets of

patients and highlighting that alternative methods for weight estimation may be needed in emergent pediatric cases.

Fable 1. Comparisons of measured, Broselow and provider predicted	
veights.	

	Measured	lineselow	Difference	P-value
Weight, mean kg (SD)	15.2667(7.76003)	13.84 (6.566)	1.4267 (2.4388)	<b>&lt;0.001</b>
	Measured	<b>Provider predicted</b>	Difference	P-value
Weight, mean bg (SD)	15.2667 (7.7003)	15.2064 (7.7592)	0.060B (3.41074)	E08.0

**Table 2.** Secondary outcomes-differences from measured weight based on patient characteristics.

Age	Broselow Tape	Provider
≤2 years old mean difference, kg (SD)	0.98397 (1.50486)	-0.44983 (2.32576)
> 2 years old mean difference, kg (SD)	2.0381 (3.2358)	(1.76476 (4.41938)
p-rake	0.006	0.023
BMY		
Healthy (n=75) mean difference, kg (SD)	0.24 (1.3897)	03739 (3.4647)
Overweight (n = 22) mean difference kg (SD)	3.2545 (1.1291)	0.6218 (3.7929)
Obese (u = 21) mean difference kg (SD)	6.2048 (2.5176)	1.6757 (5.6610)
Total (n =118*) Mean difference, kg (SD)	1.8636 (2.8231)	0.6518 (3.9863)
p-rake	6.081	0.420

°CDC criteria for BMI calculation includes only patients ≥2 years old

#### **42** Multimodal Acute Pain Management for Fourth Year Medical Students

Jerome Balbin, Amanda Hall, Michelle Kikel

**Background:** The provision of adequate, safe, and timely analgesia is a basic tenet of ED pain management. There appears to be a gap in medical student education when it comes to applying multimodal pain management. In this study, we focus on the medical student perspectives as well as the impact of the implementation of a novel pain curriculum and didactic series on 4th year medical students rotating in emergency medicine.

**Objectives:** To assess 4th year medical students' perspectives on knowledge and comfort in utilizing various modalities for pain management.

**Methods:** This is an experimental survey-based study. Students participated in a novel curriculum dedicated to Acute Pain Management during their emergency medicine clerkship. Students responded to a pain curriculum pre-survey at the start of their rotation. Subsequently each student was sent a follow up survey following their rotation to determine effects of the educational intervention. Both qualitative and quantitative data was obtained.

**Results:** There were a total of 51 student rotators between August 2023-October 2023. 49 students completed the pre-test survey and 44 completed the post-test survey. There is a noted significant improvement in both their knowledge base and comfort level with acute pain management in the emergency department. There was an increase in comfort levels of all 5 areas tested. Additionally there was an increase in knowledge base on all 6 questions tested. Overall feedback was that the students appreciated and enjoyed these lectures.

**Conclusions:** Lectures dedicated to acute pain management improved both knowledge base and comfort level for medical students, filling a gap in current medical education.

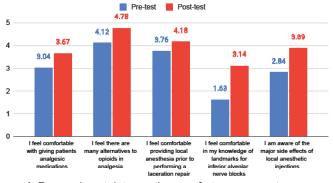


Figure 1. Pre- and post- intervention comfort assessment.

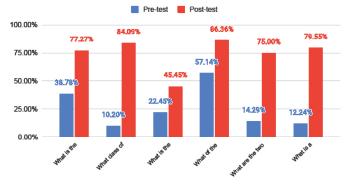


Figure 2. Pre- and post-intervention knowledge assessment.

#### **43** The Impact of a Social Media Campaign on Applications for an Emergency Medicine Acting Internship

#### Shagun Berry, Lauren McCafferty, Andrew Golden

**Background:** Applications to EM residencies have been decreasing. We designed a social media (SM) campaign to highlight our education programs in an attempt to increase our acting internship (AI) applicant pool.

**Objectives:** The objectives were to (1) evaluate the association of a SM campaign to changes in the number and demographics of applicants to our EM AI and electives, and (2) evaluate for temporal trends in applications related to SM posts. We hypothesized our SM campaign would increase the number of applicants to our AI and electives from an

increasingly diverse geographic range.

**Methods:** A 5-video SM campaign was created in March 2023 to highlight our institution's AI experience. Data was collected from the Visiting Student Learning Opportunities on the number of applicants, total applications to the AI and all clinical electives for the 2022 (control) and 2023 (intervention) cycles. Chi-squared analysis was performed for categorical data. Student's t-test was performed for continuous variables. Temporal trends were analyzed as a cumulative frequency graph relative to the dates of publication for the posts.

**Results:** There were non-significant increases in the number of applicants for the AI (18%, 60 vs 71; X2(1, N=6529)=1.78, p=0.18) and all clinical electives (25%, 69 vs 86; X2(1, N=6529)=3.16, p=0.08). There were also increases in the number of applications for the AI (30%, 131 vs 171) and all clinical electives (53%, 166 vs 254). The geographic distribution of applicants (X2(1, N=131)=0.42, p=0.51) and composition of MD- vs DO-applicants (X2(1, N=131)=0.66, p=0.42) to the AI did not change. Temporal relationships between cumulative number of all applicants and timing of SM posts are seen in Figure 1.

**Conclusion:** Our SM campaign was associated with an increase in the number of applicants and applications to the AI and electives, although this was not statistically significant. Figure 1. Graph of cumulative applications with video launches.

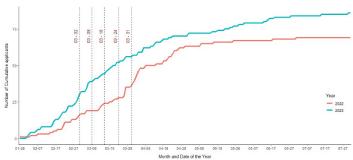


Figure 1. Cummulative applications with video launches.

#### 44 Measures of Clinical Performance and Communication Skills of EM Residents on Simulated Resuscitations are not Correlated

Bryan Kane, Jeremiah Ojha, Diane Begany, Matthew Cook, Nicole Elliot, Michael Nguyen

**Background:** Prior publications evaluated multi-source feedback (MSF) and communication of EM residents managing a high-fidelity simulation (sim) case.

**Objective:** This project seeks to determine if a correlation exists between clinical performance and communication.